
CS-35A

Automotive EV/HEV Isolated SMD Current Transformer up to 35Amps

INDUCTIVE COMPONENTS / CURRENT TRANSFORMERS





APPLICATIONS

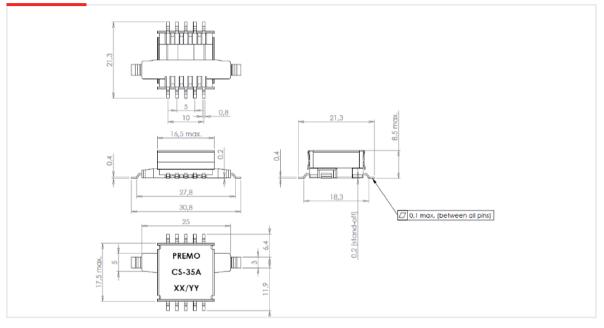
- > Peak current sensing, current measurement for bridge control
- > Automotive EV/HEV DC/DC converters and battery chargers
- Industrial high power SMPS

FEATURES

- > Design for high performance 2-3kW SMPS
- > Height: 8.5mm MAX, Pick & Place compatible
- > Footprint : SMD 31 x 25.5mm MAX
- > RMS current rating : up to 35A
- \rightarrow 1:100 turn ratio for 5-10 Ω burden resistor
- > Working frequency from 50 to 250kHz
- > 3kV isolation between primary and secondary
- > Creepage distance > 5mm
- > High operating temperature range -40 to +155°C
- > AOI (Automatic Optical Inspection) component
- > UL94V-0 and RoHS material
- > Design compliant with AEC-Q200 requirements
- > No thermal aging effect
- > Weight : approx. 5g

SPECIFICATIONS

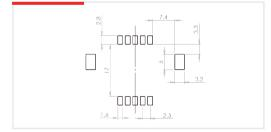
DIMENSIONS



ELECTRICAL SPECIFICATIONS

Primary Current (Arms)	35
Seconday Turns	100
Secondary Inductance mH (Min)	5
Secondary DCR MAX (Ω)	1.6
Primary DCR MAX (mΩ)	1
Primary to Secondary Isolation (kVac)	3

RECOMMENDED PAD-LAYOUT



- > (1) All test data are referenced to 25°C ambient temperature
- > (2) The inductance value is measured at 100kHz/0.1Vac
- > (3) The isolation is tested at 50Hz/2sec (1min for qualification)
- > (4) The creepage distance is guaranteed > 5mm
- > (5) Continuous operating temperature range must be within 40/+155°C (including self-heating of the part)
- \rightarrow (6) A burden resistor value from 5 to 10 Ω is recommended
- > (7) The amplitude error is estimated better than +/-2.5% on the 50-250kHz and -40/+155°C range (Rb = 5 to 10Ω)